THE BRANDON™ 6

The World's Most Versatile Lifting Machine



Model: Brandon 6

Hoist Capacity: 6,000 lbs Fork Capacity: 2,500 lbs Glazier Capacity: 1,100 lbs

Robot or Jib Capacity: 1,000 lbs

Winch Capacity: 3,000 lbs or 1,950 lbs

Power: 24Volt 7HP Electric Motor

Steering: Rear Wheel

Drive: 2 Wheel Drive and Braking

Boom: Base unit, 2 telescoping booms and one manual

pull-out boom. Attachments replace pull-out boom.

Weight: 5,500 Lbs + Attachment

Rated Load Limiter: Displays rated load and actual load. Stops when overload is reached. Detects attach-

ment and adjusts load parameters.

Charger: On-board 110V

Optional: "EE" Class I, Division 2 Certification

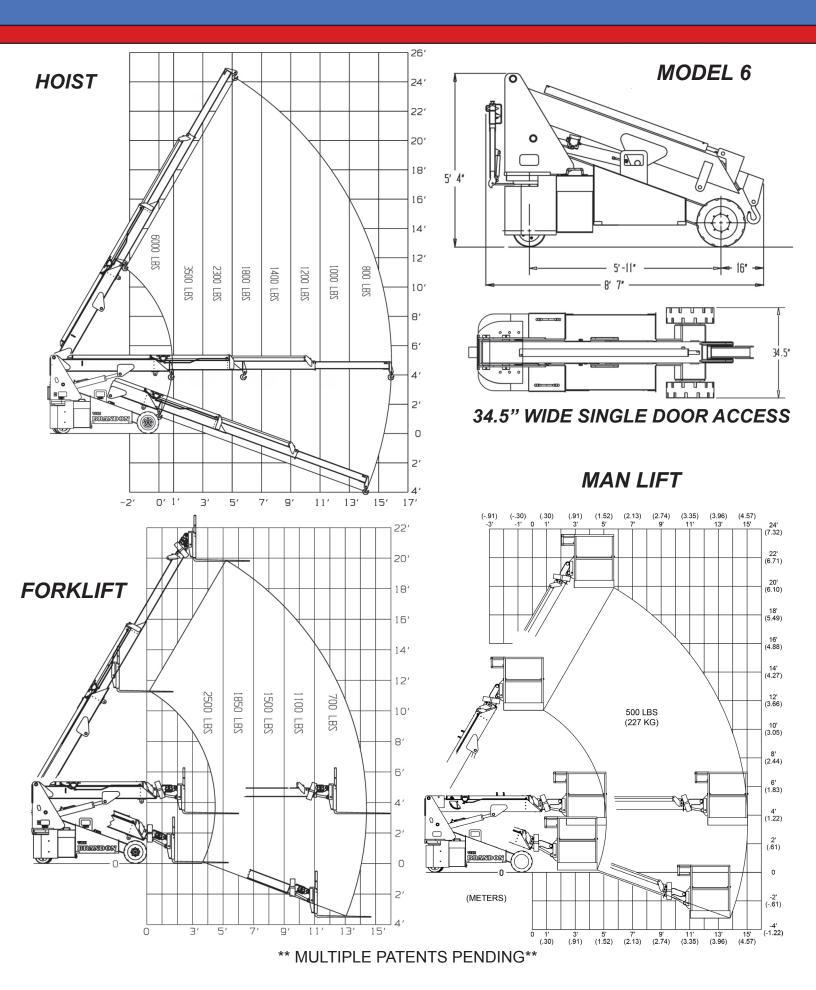
Radio Remote Controls



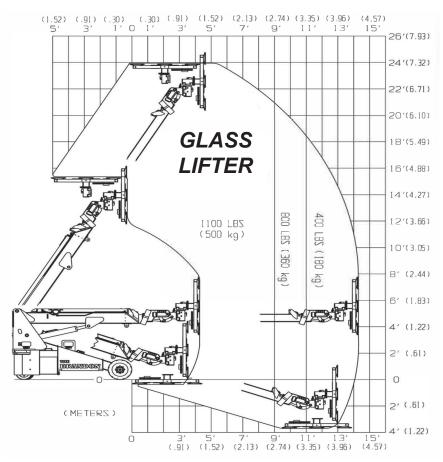
Walkie Handle

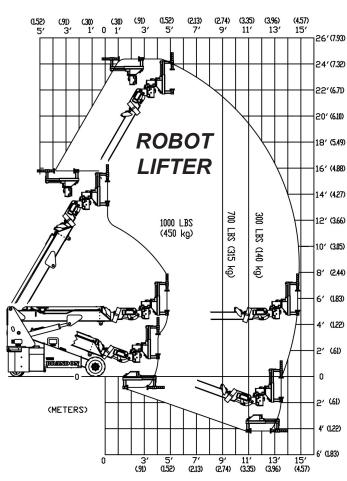


ENGINEERING THE FUTURE OF LIFT EQUIPMENT

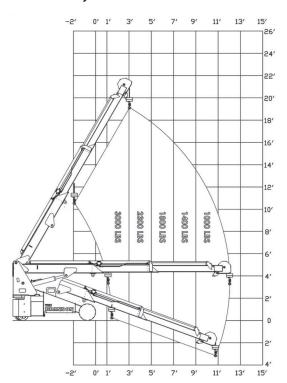


ENGINEERING THE FUTURE OF LIFT EQUIPMENT

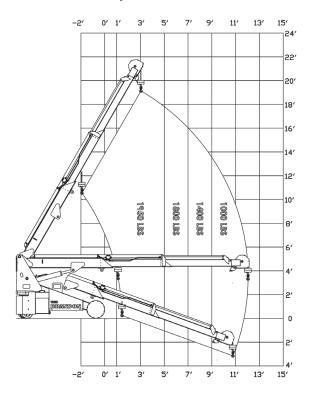





3,000 lbs WINCH



1,950 lbs WINCH



Features



Rated Load Limiter
Automatically detects attachment
and adjusts loading parameters



Hydraulic Winch

- 3,000 lb Capacity 90' Cable
- 1,950 lb Capacity 230' Cable
- Simple Installation
- Construction Ready



Optional Stabilizers

Multiple Attachments



Robot



Man Basket



Winch



Forks



Glass



Hanging Glass

